

S220 OEM

Dew Point Transmitter

-100 ... +20 °C Td













values





Benefits

- Compact size makes them ideal for dryer installations.
- Optional display for on-site values. Display can be rotated by 340° to fit your needs.
- User friendly signal outputs:
 2-wire analog 4 ... 20 mA or 3-wire analog
 4 ... 20 mA + Modbus/RTU
- IP65 casing provides robust protection.
- Low maintenance costs due to stable and reliable measurements which increase calibration intervals.
- Measured values available in several units:
 °C Td g/m³ mg/m³ ppmv g/kg
 (@ reference pressure) % RH and more, please ask our support for other measurement units.

Display Option

1

The OLED display directly mounted on the sensor provides on-sit real time values. The display can be easily rotated by 340 ° to fit your application.

2 Robust Materials

The main body is made from high class aluminum alloy with a soft finish. The process connection is a 1.4301 (SUS 304) stainless steel connection, made to last forever.

Top cover made from aluminum at the same quality as the main body. The optional display cover is made from robust Polycarbonate with ABS reinforcement to withstand the rough environment.

3 Unique QCM Sensor


Our QCM sensor is the result of years of high-tech research and development. The sensor was especially designed for low dew point applications where other sensor types fail.

The combination of QCM and the well known Polymer sensor makes the S220 the worlds first model to measure accurate over the whole range, from -100 $^{\circ}$ C Td up to +20 $^{\circ}$ C Td by switching automatically between the two sensor elements as needed.

By fitting additionally a pressure sensor into the measurement unit, SUTO is combining 4 sensor elements (Polymer, QCM, Pt100, pressure) into a single dew point sensor.




Dimensions



Modbus Sensor Network with S331

The Modbus/RTU bus allows to connect several sensors to a single bus line via Daisy-Chain. For example up to 16 sensors to a \$331.

The S331 is a very powerful yet cost effective new data logger and display solution.



Exchange Service

No Downtime anymore!

The exchange calibration service eliminates down time and enables users to have a seamless record of their dew point measurements.


The user receives in advance a calibrated sensor unit with calibration certificate and the same sensor settings. The onsite sensor is then switched against the calibrated one and returned to the supplier.



SUC Exchange Service

Unique triple sensor

With the S220 OEM, SUTO is combining three sensors into a single measurement unit, making it unique and the most advanced sensor available on the market.



Measurement

Dew Point	
Accuracy	± 1 °C Td (0 20 °C Td)
	± 2 °C Td (-60 0 °C Td)
	± 3 °C (-10060 °C Td)
Selectable units	°C, °F, bar(g), MPa(g), psi(g), % rH, g/m³, mg/m³, g/m³ atm., mg/m³
Measuring range	-100 +20 °C Td
Sensor	Polymer + QCM
Response time (t90)	0 °C Td -> -80 °C Td ≤ 420 sec -80 °C Td -> 0 °C Td ≤ 90 sec @ 4 I/min
Pressure	
Accuracy	0.5 % FS
Measuring range	0 1.6 MPa
Sensor	Piezo resistive type
Temperature	
Accuracy	± 0.3 °C
Measuring range	-30 +70 °C
Sensor	Pt100
Reference condition	IS
Selectable conditions	Pressure Dew Point, Atmospheric

Dew Point

Signal / Interface & Supply

Analog output	
Signal	4 20 mA 2-wire + SDI,
	4 20 mA 3-wire + Modbus/RTU
Scaling	4 mA = -100; 20 mA = +20 °C Td; freely adjustable
Load	250R
Update rate	3/sec
Fieldbus	
Protocol	Modbus/RTU
Update rate	1/sec
Supply	
Voltage supply	15 30 VDC
Current consumption	2-wire: 4 20 mA
	3-wire: 40 mA @ 24 VDC
	3-wire with Display: 50 mA @ 24 VDC

Measurement

Configuration	
PC Software	S4C-DP Application
Display	
Integrated	0.66" OLED display, indicates the measu- red value and unit
Material	
Process connection	Stainless steel 1.4301 (SUS 304)
Housing	Display cover: PC + ABS
Sensor	Polymer + Quartz-Crystal
Metal parts	Sinter filter (stainless steel)
Metal parts Miscellaneous	Sinter filter (stainless steel)
	Sinter filter (stainless steel) M12, 5-pole
Miscellaneous	
Miscellaneous Electrical connection	M12, 5-pole
Miscellaneous Electrical connection Protection class	M12, 5-pole IP65

Operating conditions

Medium	Air, Argon, O_2 , N_2 , CO_2^*
Medium quality	ISO 8573-1: 4.6.3 or better
Medium temperature	-30 +70 °C
Medium humidity	≤ 20 °C Td
Operating pressure	0.1 1.6 MPa
Ambient temperature	0 +50 °C
Ambient humidity	0 100 % rH
Storage temperature	-20 +50 °C
Transport temperature	-30 +70 °C

$* CO_2$ medium:

The S220 must be set to CO_2 ex works or by using the S4C-DP Service Software + Service Kit (please state at the order if S220 will be used in CO_2)

Accessories





Measuring chamber for easy installation through quick coupling



By-pass measuring chamber with 6 mm hose connections as in- and outlet



M12 Sensor cable with open ends 5 m or 10 m

Ordering

Please use the following tables to assist in placing your order with our sales staff.

Dew Point Transmitter with 2-wire analog output		
Order No.	Description	
S699 2201	S220 OEM Dew point sensor, -100 +20 °C Td, 2-wire 4 20 mA output, G 1/2" process connection	
S699 2204	S220 OEM Dew point sensor, -100 +20 °C Td, 2-wire 4 20 mA output, UNF 5/8" process connection	
Dew Point	Transmitter with 3-wire analog output and SDI	
Order No.	Description	
S699 2202	S220 OEM Dew point sensor, -100 +20 °C Td, 3-wire 4 20 mA output, G 1/2" process connection	
Dew Point Transmitter with 3-wire analog output and Modbus/RTU*		
Order No.	Description	
S699 2207	S220 OEM Dew point sensor, -100 +20 °C Td, -0.1 1.6 MPa, 3-wire 4 20 mA + Modbus/RTU, G 1/2" process connection	
	t & Pressure Transmitter with alog output and Modbus/RTU*	
Order No.	Description	
S699 2203	S220 OEM Dew point sensor, -100 +20 °C Td, with Pressure sensor 0 1.6 MPa, 3-wire 4 20 mA + Modbus/RTU output, G 1/2" process connection	
S699 2206	S220 OEM Dew point sensor, -100 +20 °C Td, with Pressure sensor 0 1.6 MPa, 3-wire 4 20 mA + Modbus/RTU output, UNF 5/8" process connection	
Display Op	otion	
	Without Display	
A1386	OLED Display option for S220 OEM 3-wire Analog and Modbus version (only for S699 2203 & S699 2206)	

Accessories		
Order No.	Description	
A699 3491	Measuring chamber with quick connector, up to 1.6 MPa, 2 I/min purge @ 0.8 MPa, for G1/2" sensor	
A699 3493	Measuring chamber by-pass, up to 1.6 MPa, 6 mm hose connection as in- and outlet, for G1/2" sensor	
A553 0104	Sensor cable 5 m with M12 connector, open end wires, AWG 24 (0.2 mm²)	
A553 0105	Sensor cable 10 m with M12 connector, open end wires, AWG 24 (0.2 mm²)	
Calibration	1	
Order No.	Description	
R699 3396	Re-calibration dew point sensor, incl. certificate of calibration	

* Standard Modbus Settings: Slave Address: last two digits of the serial number / Communication settings: 19200 baud, 8 / N / 1

If your applications needs other settings, please state it at the order or use the Wireless DP Transmitter Adapter and the S4C-DP App to set the sensor on site

Output Unit

The dew point sensor is available with different measurement units for dew point, humidity, temperature and pressure.

Standard is: **Dew point = °C Td / Temperature = °C / Pressure = bar** If you would like to have a different unit as output, please specify it at the order or use the optional Wireless DP Transmitter Adapter and the S4C-DP App to change the output unit. For example pressure in PSI or humidity in ppmv.

www.suto-itec.com